S18 D/ID LED

HOUSING

TO BE FORMED FROM 20GA CRS. FINISH: BAKED WHITE ENAMEL (STANDARD) ALL FIXTURES ARE PRE-WIRED. ALL STEEL PARTS ARE PHOSPHATE TREATED FOR CORROSION RESISTANCE BEFORE PAINT PROCEDURE, THEN BAKED WITH SUPERIOR ADHESION FOR DURABILITY.

LED MODULES
MID POWER FR4 LED
(INSTALLED 3000K-4000K)
2 LIGHT CROSS SECTION ARRAY

DRIVERS
LED ELECTRONIC DRIVER 30W-75W
VOLTAGE: 120V-277V (UNIVERSAL)
CLASS 2
UL AND ROHS COMPLIANCE

REFLECTOR

TO BE FORMED FROM 20GA. CR.S. FINISH: BAKED WHITE ENAMEL WITH 89% REFLECTIVITY

MOUNTING CABLE MOUNT / PENDANT



PRODUCT DESCRIPTION

THE S18 LED REFLECTING SYSTEM IS DESIGNED FOR WIDE SPACING OF FIXTURES WITH LOW CEILING BRIGHTNESS. THIS FIXTURE IS ONLY 1.50" X 8.50" IN CROSS SECTION. THE HOUSING IS PERFORATED WITH 1.20" SLOTS TO ENHANCE ANY SMALL OR

LARGE SPACE. THE MODERN LOW PROFILE STEALTH DESIGN HAS TAKEN FORM AND FUNCTION LED LIGHTING TO A NEW LEVEL. DESIRED LIGHT LEVELS CAN BE OBTAINED WITH PENULTIMATE VISUAL COMFORT. THE SCULPTURED FIXTURE IS IDEAL FOR OPEN OFFICES, PRIVATE OFFICES, CONFERENCE ROOMS AND TODAYS LARGE COMMUNAL BALLPEN SPACES. 50,000 HOURS OF LAMP LIFE AND EXCELLENT COLOR ARE THE PRODUCTS OF THE INNOVATIVE LED SYSTEM.

PROJECT:

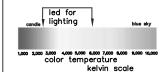
EVEN AND VISUALLY COMFORTABLE LED LIGHT DISTRIBUTION ACROSS PROFILE OF THE PRODUCT

50% ENERGY SAVINGS COMPARED TO LINEAR FLUORESCENT

SUSTAINABLE MATERIALS

ARRAY OF LUMEN OPTIONS ALL LM79/LM80 UL APPROVED

5 YEAR WARRANTY LED AND DRIVER



AIRCRAFT CABLE DRIVER LED REFLECTOR HOUSING

ORDERING KEY

SERIES	Lumens/ft(Watts/ft)	LENGTH	COLOR TEMP	MOUNTING	VOLTAGE	OPTIONS
S18 LED	MO 1065 (10.9) HO 1268 (14.5)	4' 8' Rows	☐ 2700K ☐ 3000K ☐ 3500K ☐ 4000K ☐ 5000K	AC - CABLE P - STEM 24" 48" OTHER	☐ 120 V ☐ 277 V ☐ UNIVERSAL	EM DIM 0-10 DALI Hilume 1%LTEA2W Hilume 1% Eco-LDE1 Hilume 5% LDE5

LUMENS WILL VARY DEPENDING ON DIFFUSER AND LED COLOR TEMP. NATIONAL 3E/LED SERIES USES ENGINE/STICK ORIGINAL EQUIPMENT (BY OSRAM, PHILIPS, SAMSUNG, ET AL) WHICH ARE RATED FOR APPROXIMATELY 100 LM/WT. ARCHITECTURAL LENSES PROVIDED WITH THE LUMINAIRES BY DESIGN EVEN THE BRIGHTNESS AND VISUAL COMEDIE AND MIGHT FERCITIONAL IV. OWER IMAN'.

Hilume 1% 2 Wire-LTEA2W Hilume 1% Eco-LDE1 Hilume 5% LDE5















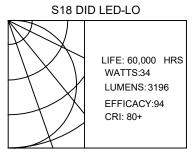




522 CORTLANDT ST. BELLEVILLE, NJ 07109 NJ 973-751-1600 NY 212-751-1600 FAX 973-751-4931 WWW.NATLTG.COM

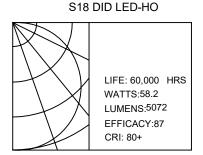
Modules and drivers are UL recognized components and RoHS compliant. LED modules also comply with IENSA LM-79 and LM-80 standards.



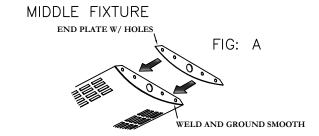


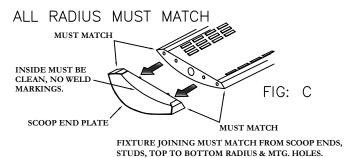
ALL VALUES ARE BASED ON 4' SECTION

S18 DID LED-MO LIFE: 60,000 HRS WATTS:43.7 LUMENS:4261 EFFICACY:97 CRI: 80+

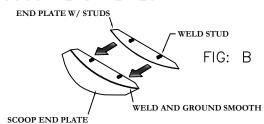


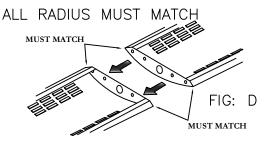
JOINING AND INSTALLATION INSTRUCTIONS





SCOOP END PLATES





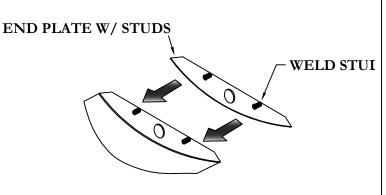
FIXTURE JOINING MUST MATCH FROM TOP TO BOTTOM RADIUS & MTG. HOLES.

LIGHTING CONTROL SOLUTIONS

- 1. DIMMMING (0-10V, DALI Or Lutron)
- 0-10V Dimming Driver used as standard.
- Continuous Dimming up to 10%.
- Dimming wires not provided unless specified
- Contact National for Dali or Lutron Control system
- 2. Occ/DAYLIGHT/Vacancy/Bi-Level
- -Sensor-ready and compatible drivers provided.
- -Sensors can be field installed or could be installed in the fixtures
- -Bi-level dimming and Motion sensors also available
- 3. Compatibility:

National fixtures are compatible with Lutron, Philips Easy Sense, Magnum, Wattstopper, Hubbell, Leviton, Hytronik, Daintree & Enlighted Control System

END PLATE





NJ 973-751-1600 NY 212-751-1600 FAX 973-751-4931 WWW.NATLTG.COM

JOB NAME:
CATALOG:
TYPE: